







#LETSJAYCO

Where do you want to go? With Jayco, you're headed straight for family fun—regardless of the destination. From wooded campgrounds to sandy beaches, swimming hole docks to scenic byways, maximize the moment with unmatched quality and added comfort. So what are you waiting for? Make new memories—and share them with the world.

GENERATIONS OF FAMILY FUN



Eagle HT Travel Trailers: Page 4



Eagle HT Fifth Wheels: Page 10



Eagle Travel Trailers: Page 6



Eagle Fifth Wheels: Page 12

EAGLE

YOUR OWN BRAND OF FUN

The most diverse lineup yet of Eagle travel trailers and fifth wheels provides an unmatched combination of livability and fun. Fine finishes throughout, high-end standard features and an array of options make for escapes that are as exhilarating or relaxing as you want them to be.



EAGLE

For over 25 years, Jayco's Eagle brand has represented quality and innovation in camping for the entire RV industry. Building on the past success of the popular brand, great efforts have been taken to further enhance best-selling floorplans, add useful new technology and ideas, fully address customers' wish list items and expectations, and create a truly best-in-class feature set. With thanks and consideration to strongly loyal customers and repeat buyers, Jayco's team of skilled craftsmen, engineers and designers are proud to present the 2017 Eagle.

DISCOVER ONE OF THE LONGEST-RUNNING, MOST SUCCESSFUL RV BRANDS ON THE MARKET

Our offerings have been among the top five best-selling fifth wheel lines in the U.S. for 21 of the last 26 years.



1991 Eagle travel trailer and fifth wheel lines debut

1994 Eagle lightweight series debuts

1997 Eagle becomes the No. 1-selling fifth wheel in the U.S.

2007 Eagle wins its first DSI Award—and has won the award every year since

2008 Jayco celebrates its 40th anniversary; Eagle half-ton line debuts

2016 25th anniversary of Eagle line





With 25 years of customer satisfaction, Jayco's Eagle brand is the longest-running, most successful fifth wheel being built today. Every year, the Recreation Vehicle Dealers Association (RVDA) conducts a private Dealer Satisfaction Index survey of hundreds of RV dealers in the U.S. and Canada. Jayco is honored to report that the **Eagle product line** received the very prestigious **Quality Circle Award** for the ninth year in a row!


Only a select few manufacturers and products are chosen each year to receive the Quality Circle Award. The award criteria is based on Sales Support, Sales Territory, Vehicle Design, Vehicle Reliability/Quality, Competitive Price/Value, Parts Support, Dealership Warranty Support and Overall Dealer Communication.





EAGLE HT TRAVEL TRAILER

A well-appointed blend of comfort and function, the new Eagle HT travel trailer lineup offers industry-exclusive features and options in unique floorplan concepts.

















EAGLE TRAVEL TRAILER

The fully redesigned Eagle travel trailer series is brimming with a list of premium standard features, thoughtful options and popular upgrades, setting a new standard for luxury RVing.

















EAGLE HT TRAVEL TRAILER | 295DBOK OPTIONS: A, B

Ext. Lgth: 37' 10" Ext. Ht: 138" Unloaded Wt (lbs.): 8,095 Sleeps: 6-10



EAGLE HT TRAVEL TRAILER | 306RKDS OPTIONS: B, C

Ext. Lgth: 34' 5" Ext. Ht: 140" Unloaded Wt (lbs.): 7,535 Sleeps: 4-6



EAGLE HT TRAVEL TRAILER 314BHDS OPTIONS: A, B, D

Ext. Lgth: 37' 3" Ext. Ht: 137" Unloaded Wt (lbs.): 8,110 Sleeps: 8-10



EAGLE HT TRAVEL TRAILER | 324BHTS OPTIONS: A, B, D

Ext. Lgth: 38' 4" Ext. Ht: 138" Unloaded Wt (lbs.): 8,585 Sleeps: 8-10

EAGLE TRAVEL TRAILER FLOORPLANS



EAGLE TRAVEL TRAILER | 320RLTS OPTIONS: B, E

Ext. Lgth: 38' 5" Ext. Ht: 141" Unloaded Wt (lbs.): 9,165 Sleeps: 4-6



EAGLE TRAVEL TRAILER | 330RSTS OPTIONS: B, E, F

Ext. Lgth: 39' 3" Ext. Ht: 137" Unloaded Wt (lbs.): 9,300 Sleeps: 4-6



EAGLE TRAVEL TRAILER | 333BHOK OPTIONS: A, B, D, E

Ext. Lgth: TBD Ext. Ht: TBD Unloaded Wt (lbs.): TBD Sleeps: 8-10



EAGLE TRAVEL TRAILER | 338RETS OPTIONS: B, C, E

Ext. Lgth: 39' 3" Ext. Ht: 140" Unloaded Wt (lbs.): 9,130 Sleeps: 4-6

OPTIONS:













FLOORPLAN LEGEND:



LAV BATHROOM SINK
MED MEDICINE CABINET

MICRO MICROWAVE
OHC OVERHEAD CABINETS
FRIDGE REFRIGERATOR
WARD WARDROBE


EAGLE HT TRAVEL TRAILER SPECS _____

MODELS		DIMEN	ISIONS			WEIGHT	r (LBS.)			TANKS (GALS.)	
FLOORPLAN	EXTERIOR TRAVEL LENGTH	EXTERIOR WIDTH	EXTERIOR HEIGHT (WITH A/C)	INTERIOR HEIGHT	UNLOADED VEHICLE WEIGHT	DRY HITCH WEIGHT	GROSS VEHICLE WEIGHT RATING	CARGO CARRYING CAPACITY	FRESH WATER CAPACITY (INCLUDES WATER HEATER)	GREY WASTE WATER CAPACITY	BLACK WASTE WATER CAPACITY
295DBOK	37' 10"	96"	138"	84"	8,095	855	10,950	2,855	81	72	32
306RKDS	34' 5"	96"	140"	84"	7,535	1,150	9,750	2,215	81	65	32.5
314BHDS	37' 3"	96"	137"	84"	8,110	1,065	9,975	1,865	81	40.5	32.5
324BHTS	38' 4"	96"	138"	84"	8.585	900	10.950	2.365	81	65	32.5

NEW FRONT CAP DESIGN _____







EAGLE TRAVEL TRAILER SPECS _____

MODELS		DIMEN	ISIONS			WEIGHT	(LBS.)		j	TANKS (GALS.)	
FLOORPLAN	EXTERIOR TRAVEL LENGTH	EXTERIOR WIDTH	EXTERIOR HEIGHT (WITH A/C)	INTERIOR HEIGHT	UNLOADED VEHICLE WEIGHT	DRY HITCH WEIGHT	GROSS VEHICLE WEIGHT RATING	CARGO CARRYING CAPACITY	FRESH WATER CAPACITY (INCLUDES WATER HEATER)	GREY WASTE WATER CAPACITY	BLACK WASTE WATER CAPACITY
320RLTS	38' 5"	96"	141"	87"	9,165	1,200	11,250	2,085	81	97.5	32.5
330RSTS	39' 3"	96"	137"	87"	9,300	1,270	11,250	1,950	81	97.5	32.5
333BH0K	TBD	96"	TBD	87"	TBD	TBD	TBD	TBD	81	97.5	32.5
338RETS	39' 3"	96"	140"	87"	9,130	1,235	11,250	2,120	81	97.5	32.5

Unloaded Vehicle Weight (UVW): Sometimes referred to as "Dry Weight," UVW means the typical weight of this trailer as built at the factory. The UVW, as used in product literature and other promotional materials, does not include cargo, fresh water, propane, options or dealer-installed accessories.

Gross Vehicle Weight Rating (GVWR): GVWR means the maximum permissible weight of the trailer, including the UW plus passengers, personal items, all cargo, fluids, options and dealer-installed accessories. The GVWR is equal to or greater than the sum of the UVW and the CCC.

Cargo Carrying Capacity (CCC): CCC means the maximum weight of all passengers, personal items, food, fresh water, propane, tools, other cargo and dealer-installed accessories that can be carried by the trailer. CCC is equal to or less than GVWR minus UVW. The addition of options will decrease the CCC.

Hitch Weight (HW): The hitch weight, as used in product literature and other promotional materials, does not include cargo, fresh water, propane gas, options or dealer-installed accessories. The addition of these types of items will either add to or subtract from the stated hitch weight. It is important for your safety and enjoyment that your tow vehicle be adequately sized and equipped to tow and handle the GWWR of the RV you select. Review weights and rating of your tow vehicle and consult a competent advisor for questions or advice. Whether you are new to RVing or a veteran, get a feel for the performance of your tow vehicle before heading out on the roadways. When you tow an RV, you must drive differently than when you drive a single vehicle. Practice hooking up, driving, backing up and braking in a safe environment or seek out professional instruction. Jayco affixes a weight label to each RV which lists weight information for that vehicle. See specifications charts above.





EAGLE HT FIFTH WHEEL

Built in shorter lengths and lighter weights to match up with today's half-ton trucks, Eagle HT fifth wheels offer incredible value without sacrificing function or quality.
































EAGLE FIFTH WHEEL

Unique, industry-defining design and features paired with an exceptional record of innovation and best-in-class construction set Eagle fifth wheels apart, year after year.



EAGLE HT FIFTH WHEEL FLOORPLANS



EAGLE HT FIFTH WHEEL | 24.5CKTS OPTION A

Ext. Lgth: TBD Ext. Ht: TBD Unloaded Wt (lbs.): TBD Sleeps: 4-6



EAGLE HT FIFTH WHEEL | 26.5RLS OPTION A

Ext. Lgth: 29' 11" Ext. Ht: 143" Unloaded Wt (lbs.): 7,350 Sleeps: 4-6



EAGLE HT FIFTH WHEEL | 27.5RLTS

Ext. Lgth: 30' 11" Ext. Ht: 143" Unloaded Wt (lbs.): 7,865 Sleeps: 3-4



EAGLE HT FIFTH WHEEL | 28.5RSTS OPTION D

Ext. Lgth: 32' 11" Ext. Ht: 142" Unloaded Wt (lbs.): 8,405 Sleeps: 3-4



EAGLE HT FIFTH WHEEL | 29.5BHOK OPTIONS: A, B

Ext. Lgth: 35' 3" Ext. Ht: 149" Unloaded Wt (lbs.): 8,590 Sleeps: 8-10



EAGLE HT FIFTH WHEEL | 26.5BHS OPTIONS: A, B

Ext. Lgth: 31' 9" Ext. Ht: 148" Unloaded Wt (lbs.): 7,185 Sleeps: 6-10



EAGLE HT FIFTH WHEEL | 27.5RKDS OPTION A

Ext. Lgth: 30' 11" Ext. Ht: 147" Unloaded Wt (lbs.): 7,560 Sleeps: 4-6



EAGLE HT FIFTH WHEEL | 28.5BHXG OPTIONS: A, B, C

Ext. Lgth: 35' 2" Ext. Ht: 148" Unloaded Wt (lbs.): 8,915 Sleeps: 7-9



EAGLE HT FIFTH WHEEL | 29.5BHDS OPTIONS: A, B

Ext. Lgth: 34' 7" Ext. Ht: 148" Unloaded Wt (lbs.): 8,425 Sleeps: 6-10



EAGLE HT FIFTH WHEEL | 29.5FBDS OPTIONS: A, B

Ext. Lgth: 34' 4" Ext. Ht: 148" Unloaded Wt (lbs.): 8,195 Sleeps: 8-10

OPTIONS:











FLOORPLAN LEGEND:



TRAILER HITCH
LAV BATHROOM SINK
MED MEDICINE CABINET

MICRO MICROWAVE
OHC OVERHEAD CABINETS
FRIDGE REFRIGERATOR
WARD WARDROBE

EAGLE HT FIFTH WHEEL SPECS_

MODELS			DIMENSIONS				TANKS (GALS.)					
FLOORPLAN	EXTERIOR TRAVEL LENGTH	EXTERIOR TRAVEL LENGTH*	EXTERIOR WIDTH	EXTERIOR HEIGHT (WITH A/C)	INTERIOR HEIGHT (UPPER DECK)	UNLOADED VEHICLE WEIGHT	DRY HITCH WEIGHT	GROSS VEHICLE WEIGHT RATING	CARGO CARRYING CAPACITY	FRESH WATER CAPACITY (INCLUDES WATER HEATER)	GREY WASTE WATER CAPACITY	BLACK WASTE WATER CAPACITY
24.5CKTS	TBD	TBD	96"	TBD	75"	TBD	TBD	9,950	TBD	48	65**	32.5
26.5BHS	31' 9"	30' 11"	96"	148"	75"	7,185	1,370	9,950	2,765	48	32.5	32.5
26.5RLS	29' 11"	29' 1"	96"	143"	75"	7,350	1,445	9,950	2,600	48	65**	32.5
27.5RKDS	30' 11"	30' 1"	96"	147"	75"	7,560	1,580	9,950	2,390	48	65**	32.5
27.5RLTS	30' 11"	30' 1"	96"	143"	75"	7,865	1,490	9,950	2,085	48	65**	32.5
28.5BHXB	35' 2"	24' 4"	96"	148"	75"	8,915	1,670	11,000	2,085	49	97.5**	65**
28.5RSTS	32' 11"	32' 0"	96"	142"	75"	8,405	1,520	9,995	1,590	49	65**	32.5
29.5BHDS	34' 7"	33' 9"	96"	148"	75"	8,425	1,610	9,995	1,570	49	73**	32.5
29.5BH0K	35' 3"	34' 6"	96"	149"	75"	8,590	1,695	11,000	2,410	49	73**	32.5
29.5FBDS	34' 4"	33' 5"	96"	148"	88"	8,195	1,590	9,950	1,755	49	65**	32.5

^{*}Distance from the pin box to the bumper

^{**}Split Tank





EAGLE FIFTH WHEEL SPECS

MODELS			DIMEN	ISIONS			WEIGHT (LBS.)				TANKS (GALS.)			
FLOORPLAN	EXTERIOR TRAVEL LENGTH	EXTERIOR TRAVEL LENGTH*	EXTERIOR WIDTH	EXTERIOR HEIGHT (WITH A/C)	EXTERIOR HEIGHT (WITH OPTIONAL BEDROOM A/C)	INTERIOR HEIGHT (UPPER DECK)	UNLOADED VEHICLE WEIGHT	DRY HITCH WEIGHT	GROSS VEHICLE WEIGHT RATING	CARGO CARRYING CAPACITY	FRESH WATER CAPACITY (INCLUDES WATER HEATER)	GREY WASTE WATER CAPACITY**	BLACK WASTE WATER CAPACITY	
291RSTS	34' 4"	33' 5"	96"	154"	160"	78"	9,685	1,735	12,000	2,315	81	85	50	
293RKDS	35' 3"	34' 4"	96"	154"	159"	78"	9,575	1,900	11,995	2,420	81	87	50	
317RLOK	36' 11"	36' 0"	96"	155"	161"	78"	10,345	2,015	12,750	2,405	81	87	50	
321RSTS	36' 11"	36' 0"	96"	153"	160"	78"	10,075	2,070	12,500	2,425	81	87	50	
325BHQS	38' 7"	37' 8"	96"	158"	160"	78"	11,135	2,245	13,750	2,615	81	93	50	
327CKTS	38' 4"	37' 5"	96"	154"	159"	78"	10,610	2,055	12,950	2,340	81	87	50	
336FB0K	40' 1"	39' 2"	96"	154"	161"	78"	10,895	2,050	13,750	2,855	81	87	87	
339FLQS	39' 5"	38' 6"	96"	152"	158"	96"	10,175	1,945	12,950	2,775	81	74	37	
345BHTS	40' 7"	39' 8"	96"	161"	161"	78"	10,925	2,240	13,750	2,825	81	95	87**	
355MBQS	40' 7"	39' 8"	96"	154"	159"	78"	11,530	2,385	14,250	2,720	81	87	50	
360QB0K	40' 6"	39' 8"	96"	160"	161"	78"	11,390	2,065	13,750	2,360	81	95	87**	

^{*}Distance from the pin box to the bumper; total exterior length may be longer

^{**}Snlit Tank





EAGLE FIFTH WHEEL FLOORPLANS.



EAGLE FIFTH WHEEL | 291RSTS OPTION A

Ext. Lgth: **34' 4"** Ext. Ht: **154"** Unloaded Wt (lbs.): **9,685** Sleeps: **3-4**



EAGLE FIFTH WHEEL | 321RSTS OPTIONS: A, C

Ext. Lgth: **36' 11"** Ext. Ht: **153"** Unloaded Wt (lbs.): **10,075** Sleeps: **3-4**



EAGLE FIFTH WHEEL | 293RKDS OPTIONS: A, B

Ext. Lgth: **35' 3"** Ext. Ht: **154"** Unloaded Wt (lbs.): **9,575** Sleeps: **4-6**



EAGLE FIFTH WHEEL | 317RLOK OPTION C

Ext. Lgth: **36' 11"** Ext. Ht: **155"** Unloaded Wt (lbs.): **10,345** Sleeps: **3-4**



EAGLE FIFTH WHEEL | 325BHOS OPTIONS: A, B, D

Ext. Lgth: **38' 7"** Ext. Ht: **158"** Unloaded Wt (lbs.): **11,135** Sleeps: **7-8**



EAGLE FIFTH WHEEL | 327CKTS OPTION C

Ext. Lgth: **38' 4"** Ext. Ht: **154"** Unloaded Wt (lbs.): **10,610** Sleeps: **3-4**



EAGLE FIFTH WHEEL | 336FBOK OPTION C

Ext. Lgth: 40' 1" Ext. Ht: 154" Unloaded Wt (lbs.): 10,895 Sleeps: 3-5



EAGLE FIFTH WHEEL | 339FLQS OPTION C

Ext. Lgth: **39' 5"** Ext. Ht: **152"**Unloaded Wt (lbs.): **10,175** Sleeps: **4-6**



EAGLE FIFTH WHEEL | 345BHTS OPTIONS: B, C, D, E

Ext. Lgth: **40' 7"** Ext. Ht: **161"**Unloaded Wt (lbs.): **10,925** Sleeps: **8-10**



EAGLE FIFTH WHEEL | 355MBQS OPTIONS: A, B, D, E

Ext. Lgth: **40' 7"** Ext. Ht: **154"**Unloaded Wt (lbs.): **11,530** Sleeps: **8-11**



EAGLE FIFTH WHEEL | 360QBOK OPTIONS: B, D, E

Ext. Lgth: **40' 6"** Ext. Ht: **160"**Unloaded Wt (lbs.): **11,390** Sleeps: **9-11**

OPTIONS:













FLOORPLAN LEGEND:

STORAGE

TRAILER HITCH

LAV BATHROOM SINK
MED MEDICINE CABINET

MICRO MICROWAVE
OHC OVERHEAD CABINETS
FRIDGE REFRIGERATOR
WARD WARDROBE

MAKING MEMORIES

THAT LAST GENERATIONS—LET'S JAYCO

Whether you're out for excitement, relaxation or just time together. we take steps others don't to help you stay focused on the fun. No cutting corners here. Let us go the extra mile so you don't have to.





JAYCO'S ROOF **VS** OTHER ROOFS





4,500 POUNDS ON A JAYCO ROOF VS. OTHER ROOFS

THE MAGNUM TRUSS™ ROOF SYSTEM **50** percent stronger

THE JAYCO DIFFERENCE

When you choose Jayco, you get the strongest foundation in the business, unmatched weatherproofing and rock-solid construction.

Tuff-Shell vacuum-bonded, 1. aluminum-framed, laminated sidewalls, end walls and slide room walls provide a



durable, lightweight, well-insulated structure for better protection from the elements

- 2. Magnum Truss Roof System withstands 4,500 pounds—50 percent more than other RV roofs
- 3. Double layer of fiberglass insulation behind the front cap, plus radiant barrier bubble foil and fiberglass insulation in floors to provide extra warmth where it's needed most
- 4. Aerodynamic fiberglass front cap withstands the rigors of the road with infused pigment and gel coating, plus specialty bracing for additional support—not typically found on competing fifth wheels





Extend your camping season with the Jayco Climate Shield™.

It protects against extreme heat and extreme freezing—even in temperatures as high as 100 degrees or as low as zero degrees (Fahrenheit).*

Eagle was tested in zero degrees F and 100 degrees F weather over an extended period of time in a controlled environment, and all functions of the coach were fully operational, Testing was done in a completely controlled environment: therefore temperatures during testing may not represent actual temperatures in nature and cannot account for elements such as wind or moisture. In actual use, unit may not perform as well. Supplier of cooling components does not guarantee anything better than 20 degrees difference from ambient temperature. In addition, outside components are subject to freezing and require steps to properly insulate. Jayco's limited warranty does not cover damage caused by freezing. To learn more about Climate Shield and testing done by Javco, visit www.iavco.com.

Full-width outriggers: We build on full-width

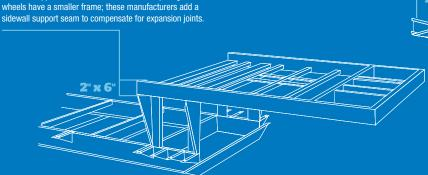
outriggers that are spaced 4-6 feet apart (vs. 8

feet) to better support the weight of the wall.

WE START WITH ONE OF THE INDUSTRY'S foundations

Fifth wheel frame: The frame over the truck bed is built on a superior 2-inch x 6-inch tube perimeter structure to better support the bedroom sidewalls. Competing fifth wheels have a smaller frame; these manufacturers add a Many competitors modify or weld stock frames, which can weaken the integrity of your foundation. Jayco's custom-manufactured frames offer higher strength and durability.

Eagle travel trailer integrated A-frame: The A-frame runs through the main frame, preventing the hitch from buckling—a common issue in competing tack-welded frames.



I-class cambered structural steel I-beams: Jayco uses a unique molded, one-piece design to prevent the unit from twisting; competing three-piece I-beams can warp over time at the welded seams.

	.63	, 4	H	/
	程,	\ \ \ \ \ \ \ \ \ \ \ \ \ \ \ \ \ \ \	/ HI,	/ <
Customer Value Package (mandatory)				
Residential queen (60-inch x 80-inch) Simmons® mattress with under-bed storage	CVP	CVP	CVP	CVP
Electric patio awning with integrated LED lights	CVP	CVP	CVP	CVP
Custom-machined aluminum rims	CVP	CVP	CVP	CVP
MOR/ryde® CRE3000™ rubberized suspension	CVP	CVP	CVP	CVP
Rear 2-inch receiver LED HDTV with fully digital HDMI® output	CVP 39-INCH*	CVP 48-INCH	39-INCH	CVP 48-INC
12V AM/FM/CD/DVD/USB 3-zone AV system with Bluetooth® and HDMI	CVP	CVP	CVP	CVP
Stainless steel microwave with exhaust fan	CVP	CVP	CVP	CVP
Rain-proof EZ Breeze TM 350CFM bathroom power vent (patent pending, class exclusive)	CVP	CVP	CVP	CVP
Rooftop and ground solar prep by Go Power® (industry first)	CVP	CVP	CVP	CVP
Linc® wireless remote control system	CVP	CVP	CVP	CVP
Keyed-Alike™ lock system	CVP	CVP	CVP	CVP
Luxury Package (mandatory)				
Exterior high-gloss gelcoat upgrade	N/A	LUX PKG	N/A	LUX PI
Handcrafted, Sugar Maple glazed, raised-panel maple cabinet doors	N/A	LUX PKG	N/A	LUX PI
Soft-close residential kitchen drawers	N/A	LUX PKG	N/A	LUX PI
Washer/dryer prep (n/a on 291RSTS, 325BHQS or 339FLQS)	N/A	LUX PKG	N/A	LUX PI
Corian® solid-surface kitchen countertop with flush-mount sink covers	OPT	LUX PKG	OPT	LUX PI
50-amp service with dual A/C ducting and second A/C prep	OPT	LUX PKG	0PT	LUX PI
Frameless windows	OPT	LUX PKG	0PT	LUX PI
LED fireplace, 5,000-BTU electric heater	OPT (SELECT MOD)	LUX PKG	OPT (SELECT MOD)	LUX PI
Standard Exterior Equipment				
I-class cambered structural steel I-beam frame	•	•		
Tuff-Shell TM aluminum-framed, vacuum-laminated, gelcoat fiberglass exterior walls (including rear wall and slide room end walls)	•	•	•	
Magnum Truss™ Roof System (strongest tested roof in the industry) with one-piece, seamless DiFlex II material	•	•	•	•
Climate Shield™ zero-degree tested weather protection:				
 Fully enclosed and heated underbelly (ducted) High-BTU-output furnace 				
Double-layer fiberglass batt insulation in ceiling and floor	•	•	•	•
 Double-sided radiant barrier insulation in roof and slide room floors PEX plumbing 				
High-gloss, fiberglass front cap with built-in LED lighting	•			
LED exterior lighting package	•			
Custom automotive-grade vinyl exterior graphics package	•	•	•	
Power service with detachable Powersmart™ LED shore power cord	30-AMP	50-AMP	30-AMP	50-AN
Dual 30-pound propane bottles with auto-regulator	•	•	•	•
Completely enclosed and protected electric slideout mechanisms	•	•	•	•
Sturdy, anti-slip Alumi-Tread™ entrance steps with safety light	•	•	•	•
Upgraded 30-inch x 72-inch entrance door with XL grab handle	•	•	•	•
Pass-through storage with Slam-latch™ baggage doors	•	•	•	•
Digital TV antenna	•	•	•	٠
Exterior marine-grade speakers	•	•	•	٠
Fully enclosed, LED-lit universal docking center with outside shower, city water connection and black tank flush	•	•	•	
Independent satellite and whole-coach cable hookups				
Battery disconnect	•	•	•	
Water heater bypass	•	•	•	
Best-in-class fresh water tank sizes				•
Under-mounted spare tire				
LP quick connect (outside grill prep)	•	•		•
Roof ladder	•	•	•	•
Backup camera prep	•	•	•	•
Outside kitchen (select models)	•	•	•	•
Front electric landing gear	٠	٠	N/A	N/A
Front electric tongue jack	N/A	N/A	•	•
Front electric stabilizer jacks	N/A	N/A	OPT	•
Rear electric stabilizer jacks	OPT	•	OPT	•
15-inch steel-belted radial tires	•	N/A	•	•
	OPT	٠	OPT	OPT
16-inch 10-ply, load range E steel-belted radial tires				
16-inch 10-ply, load range E steel-belted radial tires Standard Interior Equipment			1	
Standard Interior Equipment Solid, hardwood maple slideroom fascia	•	•	•	
Standard Interior Equipment Solid, hardwood maple slideroom fascia Handcrafted, Sugar Maple glazed drawers and trim	•	•	•	•
Standard Interior Equipment Solid, hardwood maple slideroom fascia Handcrafted, Sugar Maple glazed drawers and trim Heavy-duty, 75-pound, full-extension, steel ball-bearing drawer guides	•	•	•	•
Standard Interior Equipment Solid, hardwood maple slideroom fascia Handcrafted, Sugar Maple glazed drawers and trim Heavy-duty, 75-pound, full-extension, steel ball-bearing drawer guides 5/e-inch tongue-and-groove joined plywood floor decking	•	•	•	•
Standard Interior Equipment Solid, hardwood maple slideroom fascia Handcrafted, Sugar Maple glazed drawers and trim Heavy-duty, 75-pound, full-extension, steel ball-bearing drawer guides 5/s-inch tongue-and-groove joined plywood floor decking Shaw® residential carpeting with R2X® stain guard	•	•	•	•
Standard Interior Equipment Solid, hardwood maple slideroom fascia Handcrafted, Sugar Maple glazed drawers and trim Heavy-duty, 75-pound, full-extension, steel ball-bearing drawer guides 5/e-inch tongue-and-groove joined plywood floor decking	•	•	•	•

		. /	/	
	Hr.	n ch	HT	/ <
Helix Cooling System (industry exclusive):	•	•	•	•
Jayco-exclusive insulated duct design	•	•	•	•
Directional and closeable A/C vents	•	•	•	•
Larger return air vents with user-accessible filters	•	•	•	•
Exterior-mounted 13,500-BTU Whisper Quiet A/C unit	•	N/A	•	N/A
Exterior-mounted 15,000-BTU Whisper Quiet A/C unit	OPT	•	OPT	•
Central command center with built-in tank monitoring	•	•	•	•
Tri-fold hide-a-bed sofa with residential sleep surface	•	•	•	•
Swivel glider recliner(s) (select models)	•	•	•	•
Stainless steel kitchen sink	•	•	•	•
Brushed nickel kitchen faucet with pullout sprayer	•	•	•	•
Residential-style pantry storage	•	•	•	•
Stainless steel oven and sealed burner stovetop	•	•	•	•
8-cubic-foot gas/electric refrigerator with freezer	•	•	•	•
17.8-gallon-per-hour quick-recovery gas/electric DSI water heater (6-gallon)	•	•	•	•
Dual USB charging ports (kitchen and bedroom)	•	•	•	•
12V charging station	•	•	•	•
Extra 110V power outlets in kitchen and slide rooms	•	•	•	•
Pleated window shades	•	•	•	•
Bathroom skylight	•	•	•	•
LED vanity and residential-size mirror (industry exclusive)	•	•	•	•
Bathroom stone and glass tile backsplash	•	•	•	•
Residential-style shower with glass door	•	•	•	•
Bathroom blue LED night-light	•	•	•	•
Porcelain foot flush toilet	•		•	•
Residential quilted bedspread and pillows Smart LED reading lights (with blue night-light mode)				
CPAP prepped bedroom				
Carbon monoxide and LP detector				
Carbon monoxide and Er detector	"			
Hardwood safety handrail on stens (upper bath deck FMs only)			N/A	N/A
Hardwood safety handrail on steps (upper bath deck FWs only)	Φ N/A	•	N/A N/A	N/A N/A
110V ceiling fan (FW only)	• N/A	•	N/A N/A	N/A N/A
	-	-		
110V ceiling fan (FW only) Options	N/A	•	N/A	N/A
110V ceiling fan (FW only) Options Canadian Standards	N/A OPT	• OPT	N/A OPT	N/A OPT
110V ceiling fan (FW only) Options Canadian Standards Freestanding Sugar Maple table with leaf, 2 storage and 2 folding chairs Party sofa with stowable tables and hide-a-bed (select models, in place of standard	N/A OPT OPT OPT	OPT OPT OPT	N/A OPT OPT OPT	N/A OPT OPT OPT
110V ceiling fan (FW only) Options Canadian Standards Freestanding Sugar Maple table with leaf, 2 storage and 2 folding chairs Party sofa with stowable tables and hide-a-bed (select models, in place of standard booth and seating)	N/A OPT OPT OPT (SELECT MOD)	OPT OPT OPT (SELECT MOD)	N/A OPT OPT OPT SELECT MOD)	N/A OPT OPT OPT (SELECT MOD)
110V ceiling fan (FW only) Options Canadian Standards Freestanding Sugar Maple table with leaf, 2 storage and 2 folding chairs Party sofa with stowable tables and hide-a-bed (select models, in place of standard booth and seating) 50-amp service with dual A/C ducting and second A/C prep	N/A OPT OPT OPT OPT OPT OPT OPT	OPT OPT OPT (SELECT MOD) LUX PKG	N/A OPT OPT OPT OPT OPT OPT	N/A OPT OPT OPT (SELECT MOD) LUX PKG
110V ceiling fan (FW only) Options Canadian Standards Freestanding Sugar Maple table with leaf, 2 storage and 2 folding chairs Party sofa with stowable tables and hide-a-bed (select models, in place of standard booth and seating) 50-amp service with dual A/C ducting and second A/C prep Second 15,000-BTU A/C ducted in bedroom (requires 50-amp service)	N/A OPT OPT OPT (SELECT MOD) OPT OPT OPT	OPT OPT OPT (SELECT MOD) LUX PKG OPT	N/A OPT OPT OPT OPT OPT OPT OPT OP	N/A OPT OPT OPT (SELECT MOD) LUX PKG OPT
110V ceiling fan (FW only) Options Canadian Standards Freestanding Sugar Maple table with leaf, 2 storage and 2 folding chairs Party sofa with stowable tables and hide-a-bed (select models, in place of standard booth and seating) 50-amp service with dual AVC ducting and second AVC prep Second 15,000-BTU AVC ducted in bedroom (requires 50-amp service) LED fireplace, 5,000-BTU electric heater (select models, requires 50-amp service)	N/A OPT OPT OPT (SELECT MOD) OPT OPT OPT (SELECT MOD)	OPT OPT OPT SELECT MOD) LUX PKG OPT LUX PKG	N/A OPT OPT OPT SELECT MOD) OPT OPT OPT SELECT MOD)	N/A OPT OPT OPT SELECT MOD) LUX PKG OPT LUX PKG
110V ceiling fan (FW only) Options Canadian Standards Freestanding Sugar Maple table with leaf, 2 storage and 2 folding chairs Party sofa with stowable tables and hide-a-bed (select models, in place of standard booth and seating) 50-amp service with dual AVC ducting and second AVC prep Second 15,000-BTU AVC ducted in bedroom (requires 50-amp service) LED fireplace, 5,000-BTU electric heater (select models, requires 50-amp service) Corian solid-surface kitchen countertop with flush-mount sink covers	N/A OPT OPT OPT OPT OPT OPT OPT OP	OPT OPT SELECT MOD) LUX PKG OPT LUX PKG LUX PKG	N/A OPT OPT OPT OPT OPT OPT OPT OP	N/A OPT OPT OPT CREATER MODO LUX PKG OPT LUX PKG
110V ceiling fan (FW only) Options Canadian Standards Freestanding Sugar Maple table with leaf, 2 storage and 2 folding chairs Party sofa with stowable tables and hide-a-bed (select models, in place of standard booth and seating) 50-amp service with dual AVC ducting and second AVC prep Second 15,000-BTU AVC ducted in bedroom (requires 50-amp service) LED fireplace, 5,000-BTU electric heater (select models, requires 50-amp service) Corian solid-surface kitchen countertop with flush-mount sink covers Exterior bumper-mounted grill	N/A OPT OPT OPT OPT OPT OPT OPT OP	OPT OPT OPT SELECT MOO) LUX PKG OPT LUX PKG LUX PKG OPT	N/A OPT OPT OPT OPT OPT OPT OPT OP	OPT OPT OPT SELECTMOD LUX PKG OPT LUX PKG OPT LUX PKG OPT
110V ceiling fan (FW only) Options Canadian Standards Freestanding Sugar Maple table with leaf, 2 storage and 2 folding chairs Party sofa with stowable tables and hide-a-bed (select models, in place of standard booth and seating) 50-amp service with dual AVC ducting and second AVC prep Second 15,000-BTU AVC ducted in bedroom (requires 50-amp service) LED fireplace, 5,000-BTU electric heater (select models, requires 50-amp service) Corian solid-surface kitchen countertop with flush-mount sink covers Exterior bumper-mounted grill Wall-hugger theater seating (select models, std. on 317RLOK, 336FBOK)	N/A OPT OPT OPT SELECT MOD) OPT OPT OPT OPT OPT OPT OPT OP	OPT OPT OPT SELECT MOD) LUX PKG OPT LUX PKG OPT LUX PKG OPT OPT	N/A OPT OPT OPT SELECT MOD) OPT OPT OPT OPT OPT OPT OPT OP	N/A OPT OPT OPT CSELECT MOD) LUX PKG OPT LUX PKG OPT OPT OPT
110V ceiling fan (FW only) Options Canadian Standards Freestanding Sugar Maple table with leaf, 2 storage and 2 folding chairs Party sofa with stowable tables and hide-a-bed (select models, in place of standard booth and seating) 50-amp service with dual AVC ducting and second AVC prep Second 15,000-BTU AVC ducted in bedroom (requires 50-amp service) LED fireplace, 5,000-BTU electric heater (select models, requires 50-amp service) Corian solid-surface kitchen countertop with flush-mount sink covers Exterior bumper-mounted grill Wall-hugger theater seating (select models, std. on 317RLOK, 336FBOK) Second tri-fold hide-a-bed sofa (select models)	N/A OPT OPT OPT OPT OPT OPT OPT OP	OPT OPT OPT SELECT MOO) LUX PKG OPT LUX PKG OPT OPT OPT OPT OPT OPT	N/A OPT OPT OPT SELECT MOD) OPT OPT OPT OPT OPT OPT OPT N/A OPT SELECT MOD)	N/A OPT OPT OPT CSELECT MOO) LUX PKG OPT LUX PKG OPT OPT OPT CSELECT MOO)
Canadian Standards Freestanding Sugar Maple table with leaf, 2 storage and 2 folding chairs Party sofa with stowable tables and hide-a-bed (select models, in place of standard booth and seating) 50-amp service with dual A/C ducting and second A/C prep Second 15,000-BTU A/C ducted in bedroom (requires 50-amp service) LED fireplace, 5,000-BTU electric heater (select models, requires 50-amp service) Corian solid-surface kitchen countertop with flush-mount sink covers Exterior bumper-mounted grill Wall-hugger theater seating (select models, std. on 317PLOK, 336FBDK) Second tri-fold hide-a-bed sofa (select models) King-size Simmons mattress (n/a on 345BHTS, 3600BDK)	N/A OPT OPT OPT OPT OPT OPT OPT OPT OPT OP	OPT OPT OPT SELECT MOD) LUX PKG OPT LUX PKG OPT OPT OPT SELECT MOD)	N/A OPT OPT OPT OPT OPT OPT OPT OP	N/A OPT OPT SELECT MOD) LUX PKG OPT LUX PKG UX PKG OPT OPT OPT SELECT MOD) OPT
110V ceiling fan (FW only) Options Canadian Standards Freestanding Sugar Maple table with leaf, 2 storage and 2 folding chairs Party sofa with stowable tables and hide-a-bed (select models, in place of standard booth and seating) 50-amp service with dual A/C ducting and second A/C prep Second 15,000-BTU A/C ducted in bedroom (requires 50-amp service) LED fireplace, 5,000-BTU electric heater (select models, requires 50-amp service) Corian solid-surface kitchen countertop with flush-mount sink covers Exterior bumper-mounted grill Wall-hugger theater seating (select models, std. on 317PLOK, 336FB0K) Second tri-fold hide-a-bed sofa (select models) King-size Simmons mattress (n/a on 345BHTS, 3600B0K) MOR/ryde RPB rubber pin box	N/A OPT OPT OPT OPT OPT OPT OPT OPT OPT OP	OPT OPT OPT OPT SELECT MOD) LUX PKG OPT LUX PKG OPT OPT OPT OPT SELECT MOD) OPT N/A	N/A OPT OPT OPT OPT OPT OPT OPT OPT OPT OP	N/A OPT OPT CSELECT MOD) LUX PKG OPT LUX PKG OPT OPT OPT OPT OPT OPT N/A
Detions Canadian Standards Freestanding Sugar Maple table with leaf, 2 storage and 2 folding chairs Party sofa with stowable tables and hide-a-bed (select models, in place of standard booth and seating) 50-amp service with dual A/C ducting and second A/C prep Second 15,000-BTU A/C ducted in bedroom (requires 50-amp service) LED fireplace, 5,000-BTU electric heater (select models, requires 50-amp service) Corian solid-surface kitchen countertop with flush-mount sink covers Exterior bumper-mounted grill Wall-hugger theater seating (select models, std. on 317PLOK, 336FB0K) Second tri-fold hide-a-bed sofa (select models) King-size Simmons mattress (n/a on 345BHTS, 360QB0K) MOR/ryde RPB rubber pin box Reese® Revolution™ 90-degree pin box	N/A OPT OPT OPT OPT OPT OPT OPT OPT OPT OP	OPT OPT OPT UX PKG OPT LUX PKG OPT LUX PKG OPT OPT OPT OPT OPT OPT OPT SELECT MOO) OPT N/A	N/A OPT OPT OPT OPT OPT OPT OPT OP	N/A OPT OPT OPT SELECT MOD) LUX PKG OPT LUX PKG OPT COPT OPT OPT SELECT MOD) OPT N/A N/A
Deptions Canadian Standards Freestanding Sugar Maple table with leaf, 2 storage and 2 folding chairs Party sofa with stowable tables and hide-a-bed (select models, in place of standard booth and seating) 50-amp service with dual A/C ducting and second A/C prep Second 15,000-BTU A/C ducted in bedroom (requires 50-amp service) LED fireplace, 5,000-BTU electric heater (select models, requires 50-amp service) Corian solid-surface kitchen counterlop with flush-mount sink covers Exterior bumper-mounted grill Wall-hugger theater seating (select models, std. on 317PLOK, 336FBOK) Second trit-fold hide-a-bed sofa (select models) King-size Simmons mattress (n/a on 345BHTS, 360QBOK) MOR/ryde RPB rubber pin box Reess [®] Revolution™ 90-degree pin box 12-cubic-foot refrigerator (n/a on 345BHTS, 360QBOK) 23-cubic-foot residential refrigerator with 1,000-watti inverter	N/A OPT OPT OPT OPT OPT OPT OPT OPT OPT OP	OPT OPT OPT OPT OPT UIX PKG OPT UIX PKG OPT OPT OPT OPT OPT OPT SELECT MOD) OPT N/A OPT	N/A OPT OPT OPT OPT OPT OPT OPT OP	N/A OPT OPT OPT SELECT MOO) LUX PKG OPT LUX PKG OPT OPT OPT SELECT MOO) OPT N/A N/A
Deptions Canadian Standards Freestanding Sugar Maple table with leaf, 2 storage and 2 folding chairs Party sofa with stowable tables and hide-a-bed (select models, in place of standard booth and seating) 50-amp service with dual AVC ducting and second AVC prep Second 15,000-BTU AVC ducted in bedroom (requires 50-amp service) LED fireplace, 5,000-BTU electric heater (select models, requires 50-amp service) Corian solid-surface kitchen countertop with flush-mount sink covers Exterior bumper-mounted grill Wall-hugger theater seating (select models, std. on 317RLOK, 336FBOK) Second tri-fold hide-a-bed sofa (select models) King-size Simmons mattress (n/a on 345BHTS, 3600BOK) MOR/ryde RPB rubber pin box Reesse® Revolution™ 90-degree pin box 12-cubic-foot refrigerator (n/a on 345BHTS, 3600BOK) 23-cubic-foot residential refrigerator with 1,000-watt inverter (n/a on 345BHTS, 3600BOK)	N/A OPT OPT OPT OPT OPT OPT OPT OPT OPT OP	OPT OPT OPT OPT SELECT MOO) LUX PKG OPT LUX PKG OPT OPT OPT SELECT MOO) OPT N/A OPT SELECT MOO) OPT SELECT MOO) OPT N/A OPT SELECT MOO) OPT SELECT MOO) OPT OPT SELECT MOO) OPT OPT SELECT MOO) OPT OPT SELECT MOO) OPT	N/A OPT OPT OPT OPT OPT OPT OPT OP	N/A OPT OPT OPT SELECT MOO) OPT LUX PKG OPT LUX PKG OPT OPT OPT OPT N/A N/A OPT OPT OPT OPT OPT OPT
110V celling fan (FW only) Options Canadian Standards Freestanding Sugar Maple table with leaf, 2 storage and 2 folding chairs Party sofa with stowable tables and hide-a-bed (select models, in place of standard booth and seating) 50-amp service with dual A/C ducting and second A/C prep Second 15,000-BTU A/C ducted in bedroom (requires 50-amp service) LED fireplace, 5,000-BTU electric heater (select models, requires 50-amp service) Corian solid-surface kitchen countertop with flush-mount sink covers Exterior bumper-mounted grill Wall-hugger theater seating (select models, std. on 317RLOK, 336FB0K) Second tri-fold hide-a-bed sofa (select models) King-size Simmons mattress (n/a on 345BHTS, 360QB0K) MOR/ryde RPB rubber pin box Reese® Revolution™ 90-degree pin box 12-cubic-foot refrigerator (n/a on 345BHTS, 360QB0K) 23-cubic-foot residential refrigerator with 1,000-watt inverter (n/a on 345BHTS, 360QB0K) Rolling island pantry (320RLTS, 333RETS)	N/A OPT OPT OPT OPT OPT OPT OPT OPT OPT OP	OPT OPT OPT OPT SELECT MOO) LUX PKG OPT LUX PKG OPT OPT OPT OPT OPT SELECT MOO) OPT N/A OPT SELECT MOO)	N/A OPT OPT OPT SELECT MOD) OPT OPT OPT OPT OPT OPT N/A OPT N/A N/A N/A N/A N/A	N/A OPT OPT OPT SELECT MOO) CHAPTER OPT LUX PKG OPT LUX PKG OPT OPT OPT OPT N/A N/A OPT
Deptions Canadian Standards Freestanding Sugar Maple table with leaf, 2 storage and 2 folding chairs Party sofa with stowable tables and hide-a-bed (select models, in place of standard booth and seating) 50-amp service with dual A/C ducting and second A/C prep Second 15,000-BTU A/C ducted in bedroom (requires 50-amp service) LED fireplace, 5,000-BTU electric heater (select models, requires 50-amp service) Corian solid-surface kitchen countertop with flush-mount sink covers Exterior bumper-mounted grill Wall-hugger theater seating (select models, std. on 317RLOK, 336FB0K) Second tri-fold hide-a-bed sofa (select models) King-size Simmons mattress (n/a on 345BHTS, 360QB0K) MOR/ryde RPB rubber pin box Reese® Revolution™ 90-degree pin box 12-cubic-foot refrigerator (n/a on 345BHTS, 360QB0K) 23-cubic-foot residential refrigerator with 1,000-watt inverter (n/a on 345BHTS, 360QB0K) Rolling island pantry (320RLTS, 338RETS) Second power awning (select models) 32-inch LED TV in master bedroom (select models)	N/A OPT OPT OPT OPT OPT OPT OPT OPT OPT OP	OPT OPT OPT OPT SELECT MOD) ULX PKG OPT LUX PKG OPT OPT OPT OPT OPT SELECT MOD) OPT N/A OPT SELECT MOD) OPT OPT OPT OPT SELECT MOD) OPT OPT SELECT MOD) OPT OPT SELECT MOD) OPT OPT SELECT MOD) OPT	N/A OPT OPT OPT OPT OPT OPT OPT OP	N/A OPT OPT OPT SELECT MOO) CHAPTER OPT LUX PKG OPT LUX PKG OPT OPT OPT SELECT MOO) OPT N/A OPT
Options Canadian Standards Freestanding Sugar Maple table with leaf, 2 storage and 2 folding chairs Party sofa with stowable tables and hide-a-bed (select models, in place of standard booth and seating) 50-amp service with dual A/C ducting and second A/C prep Second 15,000-BTU A/C ducted in bedroom (requires 50-amp service) LED fireplace, 5,000-BTU electric heater (select models, requires 50-amp service) Corian solid-surface kitchen counterlop with flush-mount sink covers Exterior bumper-mounted grill Wall-hugger theater seating (select models, std. on 317PLOK, 336FB0K) Second tri-fold hide-a-bed sofa (select models) King-size Simmons mattress (n/a on 345BHTS, 360QB0K) MOR/ryde RPB rubber pin box Reess® Revolution™ 90-degree pin box 12-cubic-foot religerator (n/a on 345BHTS, 360QB0K) 23-cubic-foot residential refrigerator with 1,000-watt inverter (n/a on 345BHTS, 360QB0K) Rolling island pantry (320RLTS, 338RETS) Second power awning (select models) 32-inch LED TV in master bedroom (select models)	N/A OPT OPT OPT OPT OPT OPT OPT OPT OPT OP	OPT OPT OPT OPT SELECT MOO) LUX PKG OPT LUX PKG OPT OPT OPT OPT OPT SELECT MOO) OPT N/A OPT SELECT MOO)	N/A OPT OPT OPT OPT OPT OPT OPT OP	N/A OPT OPT OPT SELECT MOD) OPT SELECT MOD) OPT
United by the content of the content	N/A OPT OPT OPT OPT OPT OPT OPT OPT OPT OP	OPT OPT OPT OPT SELECT MOD) OPT SELECT MOD) OPT SELECT MOD) OPT N/A OPT SELECT MOD) OPT SELECT MOD) OPT OPT OPT OPT SELECT MOD) OPT OPT SELECT MOD) OPT OPT OPT OPT OPT OPT OPT OPT OPT	N/A OPT OPT OPT OPT OPT OPT OPT OP	N/A OPT OPT OPT SELECT MOO) LUX PKG OPT LUX PKG OPT OPT SELECT MOO) OPT N/A N/A OPT OPT OPT OPT OPT OPT OPT OPT OPT
Options Canadian Standards Freestanding Sugar Maple table with leaf, 2 storage and 2 folding chairs Party sofa with stowable tables and hide-a-bed (select models, in place of standard booth and seating) 50-amp service with dual AVC ducting and second AVC prep Second 15,000-BTU AVC ducted in bedroom (requires 50-amp service) LED fireplace, 5,000-BTU electric heater (select models, requires 50-amp service) Corian solid-surface kitchen counterlop with flush-mount sink covers Exterior bumper-mounted grill Wall-hugger theater seating (select models, std. on 317RLOK, 336FBDK) Second tri-fold hide-a-bed sofa (select models) King-size Simmons mattress (n/a on 345BHTS, 360QBDK) MOR/ryde RPB rubber pin box Reesse® Revolution™ 90-degree pin box 12-cubic-foot refrigerator (n/a on 345BHTS, 360QBDK) 23-cubic-foot residential refrigerator with 1,000-watt inverter (n/a on 345BHTS, 360QBDK) Rolling island pantry (320RLTS, 338RETS) Second power awning (select models) 32-inch LED TV in master bedroom (select models) 32-inch LED TV in outside kitchen (select models) MAXXIS® M8008 16-inch tire upgrade (4 tires, custom aluminum wheels and spare)	N/A OPT OPT OPT OPT OPT OPT OPT OPT OPT OP	OPT OPT OPT OPT SELECT MOD) OPT SELECT MOD) OPT SELECT MOD) OPT N/A OPT SELECT MOD) OPT OPT OPT OPT OPT OPT	N/A OPT OPT OPT OPT OPT OPT OPT OP	N/A OPT OPT OPT SELECT MOD) CHAPTER OPT LUX PKG OPT LUX PKG OPT OPT OPT N/A N/A OPT OPT OPT OPT OPT SELECT MOD) OPT OPT OPT OPT OPT OPT OPT OPT
Options Canadian Standards Freestanding Sugar Maple table with leaf, 2 storage and 2 folding chairs Party sofa with stowable tables and hide-a-bed (select models, in place of standard booth and seating) 50-amp service with dual AVC ducting and second AVC prep Second 15,000-BTU AVC ducted in bedroom (requires 50-amp service) LED fireplace, 5,000-BTU electric heater (select models, requires 50-amp service) Corian solid-surface kitchen countertop with flush-mount sink covers Exterior bumper-mounted grill Wall-hugger theater seating (select models, std. on 317RLOK, 336FBOK) Second tri-fold hide-a-bed sofa (select models) King-size Simmons mattress (n/a on 345BHTS, 360QBOK) MOR/ryde RPB rubber pin box Reesse® RevolutionT™ 90-degree pin box 12-cubic-foot refrigerator (n/a on 345BHTS, 360QBOK) 23-cubic-foot residential refrigerator with 1,000-watt inverter (n/a on 345BHTS, 360QBOK) Rolling island pantry (320RLTS, 338RETS) Second power awning (select models) 32-inch LED TV in master bedroom (select models) 32-inch LED TV in outside kitchen (select models) MAXXIS® M8008 16-inch tire upgrade (4 tires, custom aluminum wheels and spare) Electric auto-leveling system	N/A OPT OPT OPT OPT OPT OPT OPT OPT OPT OP	OPT OPT OPT UX PKG OPT UX PKG OPT UX PKG OPT OPT OPT SELECT MOO) OPT SELECT MOO) OPT SELECT MOO) OPT	N/A OPT OPT OPT OPT OPT OPT OPT OP	N/A OPT OPT OPT SELECT MOO) LUX PKG OPT LUX PKG OPT OPT OPT N/A N/A OPT
Deptions Canadian Standards Freestanding Sugar Maple table with leaf, 2 storage and 2 folding chairs Party sofa with stowable tables and hide-a-bed (select models, in place of standard booth and seating) 50-amp service with dual AVC ducting and second AVC prep Second 15,000-BTU AVC ducted in bedroom (requires 50-amp service) LED fireplace, 5,000-BTU electric heater (select models, requires 50-amp service) Corian solid-surface kitchen countertop with flush-mount sink covers Exterior bumper-mounted grill Wall-hugger theater seating (select models, std. on 317RLOK, 336FB0K) Second tri-fold hide-a-bed sofa (select models) King-size Simmons mattress (n/a on 345BHTS, 3600B0K) MOR/ryde RPB rubber pin box Reese® Revolution™ 90-degree pin box 12-cubic-foot refrigerator (n/a on 345BHTS, 3600B0K) 23-cubic-foot refrigerator (n/a on 345BHTS, 3600B0K) Rolling island pantry (320RLTS, 338RETS) Second power awning (select models) 32-inch LED TV in master bedroom (select models) 32-inch LED TV in outside kitchen (select models) MAXXIS® M8008 16-inch tire upgrade (4 tires, custom aluminum wheels and spare) Electric auto-leveling system Girard® third-generation tankless water heater with digital thermostat	N/A OPT OPT OPT OPT OPT OPT OPT OPT OPT OP	OPT OPT OPT OPT OPT SELECT MOD) LUX PKG OPT LUX PKG OPT OPT OPT OPT SELECT MOD) OPT SELECT MOD) N/A OPT SELECT MOD) OPT SELECT MOD) OPT OPT OPT OPT OPT OPT OPT OPT OPT	N/A OPT OPT OPT OPT OPT OPT OPT OP	N/A OPT OPT OPT SELECT MOO) LUX PKG OPT LUX PKG OPT OPT OPT SELECT MOO) OPT
Deptions Canadian Standards Freestanding Sugar Maple table with leaf, 2 storage and 2 folding chairs Party sofa with stowable tables and hide-a-bed (select models, in place of standard booth and seating) 50-amp service with dual AVC ducting and second AVC prep Second 15,000-BTU AVC ducted in bedroom (requires 50-amp service) LED fireplace, 5,000-BTU electric heater (select models, requires 50-amp service) LED fireplace, 5,000-BTU electric heater (select models, requires 50-amp service) Corian solid-surface kitchen countertop with flush-mount sink covers Exterior bumper-mounted grill Wall-hugger theater seating (select models, std. on 317RLOK, 336FB0K) Second tri-fold hide-a-bed sofa (select models) King-size Simmons mattress (n/a on 345BHTS, 3600B0K) MOR/ryde RPB rubber pin box Reess® Revolution™ 90-degree pin box 12-cubic-foot refrigerator (n/a on 345BHTS, 3600B0K) 23-cubic-foot residential refrigerator with 1,000-watt inverter (n/a on 345BHTS, 3600B0K) Rolling island pantry (320RLTS, 338RETS) Second power awning (select models) 32-inch LED TV in master bedroom (select models) 32-inch LED TV in bunkhouse (select models) 32-inch LED TV in outside kitchen (select models) MAXXIS® M8008 16-inch tire upgrade (4 tires, custom aluminum wheels and spare) Electric auto-leveling system Girard® third-generation tankless water heater with digital thermostat	N/A OPT OPT OPT OPT OPT OPT OPT OPT OPT OP	OPT OPT OPT OPT OPT SELECT MOD) LUX PKG OPT LUX PKG OPT OPT OPT OPT SELECT MOD) N/A OPT SELECT MOD) N/A OPT SELECT MOD) OPT	N/A OPT OPT OPT OPT OPT OPT OPT OP	N/A OPT OPT OPT SELECT MOO) LUX PKG OPT LUX PKG OPT
Deptions Canadian Standards Freestanding Sugar Maple table with leaf, 2 storage and 2 folding chairs Party sofa with stowable tables and hide-a-bed (select models, in place of standard booth and seating) 50-amp service with dual AVC ducting and second AVC prep Second 15,000-BTU AVC ducted in bedroom (requires 50-amp service) LED fireplace, 5,000-BTU electric heater (select models, requires 50-amp service) LED fireplace, 5,000-BTU electric heater (select models, requires 50-amp service) Corian solid-surface kitchen countertop with flush-mount sink covers Exterior bumper-mounted grill Wall-hugger theater seating (select models, std. on 317RLOK, 336FB0K) Second tri-fold hide-a-bed sofa (select models) King-size Simmons mattress (n/a on 345BHTS, 3600B0K) MOR/ryde RPB rubber pin box Reese® Revolution™ 90-degree pin box 12-cubic-foot refrigerator (n/a on 345BHTS, 3600B0K) 23-cubic-foot residential refrigerator with 1,000-watt inverter (n/a on 345BHTS, 3600B0K) Rolling island pantry (320RLTS, 338RETS) Second power awning (select models) 32-inch LED TV in master bedroom (select models) 32-inch LED TV in bunkhouse (select models) MAXXS® M8008 16-inch tire upgrade (4 tires, custom aluminum wheels and spare) Electric auto-leveling system Girard® third-generation tankless water heater with digital thermostat	N/A OPT OPT OPT OPT OPT OPT OPT OPT OPT OP	OPT OPT OPT UX PKG OPT LUX PKG OPT CUX PKG OPT OPT OPT OPT N/A OPT SELECT MOD) N/A OPT SELECT MOD) OPT	N/A OPT OPT OPT OPT OPT OPT OPT OP	N/A OPT OPT OPT SELECT MOO) LUX PKG OPT LUX PKG OPT
Options Canadian Standards Freestanding Sugar Maple table with leaf, 2 storage and 2 folding chairs Party sofa with stowable tables and hide-a-bed (select models, in place of standard booth and seating) 50-amp service with dual A/C ducting and second A/C prep Second 15,000-BTU A/C ducted in bedroom (requires 50-amp service) LED fireplace, 5,000-BTU electric header (select models, requires 50-amp service) LED fireplace, 5,000-BTU electric header (select models, requires 50-amp service) Corian solid-surface kitchen countertop with flush-mount sink covers Exterior bumper-mounted grill Wall-hugger theater seating (select models, std. on 317RLOK, 336FB0K) Second tri-fold hide-a-bed sofa (select models) King-size Simmons mattress (n/a on 345BHTS, 3600B0K) MOR/ryde RPB rubber pin box Reese® Revolution™ 90-degree pin box 12-cubic-foot residential refrigerator with 1,000-watt inverter (n/a on 345BHTS, 3600B0K) Rolling island pantry (320RLTS, 338RETS) Second power awning (select models) 32-inch LED TV in master bedroom (select models) 32-inch LED TV in bunkhouse (select models) 32-inch LED TV in outside kitchen (select models) MAXXIS® M8008 16-inch tire upgrade (4 tires, custom aluminum wheels and spare) Electric auto-leveling system Girard® third-generation tankless water heater with digital thermostat	N/A OPT OPT OPT OPT OPT OPT OPT OPT OPT OP	OPT OPT OPT UX PKG OPT LUX PKG OPT CUX PKG OPT OPT OPT OPT N/A OPT (SELECT MOD) OPT N/A OPT (SELECT MOD) OPT	N/A OPT OPT OPT OPT OPT OPT OPT OP	N/A OPT OPT OPT SELECT MOO) LUX PKG OPT LUX PKG OPT

CVP - Customer Value Package

OPT - Optional

OPT (SELECT MOD) - Optional on select models

LUX PKG - Luxury Package

N/A - Not Available

Standard




KEYED-ALIKE™ LOCK SYSTEM



OPTIONAL MAXXIS® M8008 16-INCH TIRE UPGRADE



CUSTOM LED-BACKLIT VANITY MIRROR



HELIX COOLING SYSTEM WITH JAYCO-EXCLUSIVE DUCT DESIGN



MOR/RYDE® CRE3000™ RUBBERIZED SUSPENSION



QUEEN-SIZE FOAM-TOP SIMMONS® MATTRESS



OPTIONAL ELECTRIC AUTO-LEVELING SYSTEM WITH HITCH MEMORY



SHAW® RESIDENTIAL CARPETING WITH R2X® STAIN GUARD



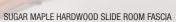
POTS AND PANS DRAWER WITH 75-POUND CAPACITY



HDMI® AND BLUETOOTH®












GO POWER® ROOFTOP AND GROUND SOLAR PREP



OPTIONAL VOYAGER® WIRELESS BACKUP/REARVIEW CAMERA AND MONITOR KIT



WIRELESS REMOTE CONTROL SYSTEM FOR SLIDE ROOMS, AWNING AND LIGHTING



WATER HEATER WITH THERMOSTAT



OPTIONAL REESE® REVOLUTION™ 90-DEGREE PIN BOX




OPTIONAL MOR/RYDE "RPB" RUBBER PIN BOX

EAGLE INTERIOR DÉCOR.

JAVA



MEADOW



PEPPERCORN



CASHMERE







Jayco's Industry-Leading 2-Year Limited Warranty

TRAVEL WITH CONFIDENCE

At Jayco, we build our RVs to handle every adventure, then back them with our industry-leading 2-year limited warranty. We, with support from our select partners, have you covered for **2 camping seasons**. That's **730 days**. You won't find a better warranty in the business, because the only strings we attach are those that deliver

the ultimate in reliability. That's the Jayco difference. So go explore. We have the warranty that will follow you anywhere. For a copy of our 2-year limited warranty with full terms and conditions, please contact your local Jayco dealer.



Generations of family fun.



ROADSIDE ASSISTANCE

Coach-Net

A year's access to Coach-Net[™]—the country's largest RV emergency road service.

Meet your Jayco Dealer

We work hard—so you can play hard. From finding the perfect Jayco for your family to providing flexible financing options and full-service support, we're here to help.

CCO advantage[™]

Jayco's long-term commitment to generations of family fun

After five years of increased efforts to eliminate waste, conserve energy and increase recycling, we've come a long way in building RVs that are not only better for your family—but also better for the planet.

Learn more at Jayco.com/EcoAdvantage

Follow Jayco







